MAXI-COMPACT SWEEPERS

The industry reference in maxicompact sweepers. Expertly engineered to deliver exceptional performance.

RAVO R5 & R5e HIGH PERFORMANCE 5m³ COMPACT ROAD SWEEPERS

6138 6138

MAN FORM



ad Seconday



WELCOME TO RAVO

High performance road sweeping & cleaning solutions

With a long and pioneering history in the industry, RAVO is a leading manufacturer of high-quality compact road sweeping solutions spanning from 1 to 5 cubic metre hopper capacities. RAVO sweepers are durable and reliable sweepers engineered with operator efficiency, comfort and safety in mind.

Partnered with a strong global dealer network and an expert Parts & Service team, RAVO is proud to offer our customers a complete range of products and services.



The leader in Maxi-Compact sweepers

The **R5** and the **R5e** set the standard for performance, quality and durability. Our RAVO **diesel** and **electric** sweepers are trusted by customers around the world for this reason.

Our machines are powerful, and so are our partnerships

To find your local RAVO dealer, visit our website: ravo.fayat.com





RAVO R5

Robust, reliable and ready to work

With over 12,000 units sold to date, the RAVO R5 is known throughout the industry for its durable construction quality, long service life, and ease of operation.

- Industry-best compaction rate. Make the most of the R5's impressive payload with exceptional compaction and large hopper capacity.
- Automatic ride height/self-leveling system. Maintain constant self leveled brush pressure for the best sweeping results and reduced brush wear.
- Robust, maintenance-friendly brush system. The trusted RAVO brush system design is maintenancefriendly and has no greasing points.
- 72 km/h transit speed. Travel between job sites quickly and easily thanks to the fast transit speed option (up to 72km/h).
- Best-in-class turning circle. Sweep the tightest corners and dead end streets thanks to the R5's exceptional manoeuvrability.



R5

- SIZE: 11.4 tonnes GVW
- SWEEP SPEED: 0 15 km/h
- HOPPER CAPACITY: 5.0 m³
- WATER TANK: 600 litres

FUEL TANK: 120 litres

TYPICAL PAYLOAD: 4650 - 5260 kg

SWEEP WIDTH:

- > 2200 2400 mm (Standard)
- > Up to 3300 mm (with Third Brush)

ENGINE: IVECO Euro 6 E 4.5 L Diesel 4 Cylinder

Leave nothing behind

The R5 achieves best-in-class performance by offering customers:

- A powerful fan, constructed from a wear resistant steel alloy to deliver exceptional suction.
- Unrivaled debris compaction rate.
- Short stainless steel suction tube to deliver debris directly to the hopper.
- Highest payload capacity in its class.
- Stainless steel hopper as standard.

Trusted reliability

The RAVO R5 has a reputation for reliability thanks to its design, which simplifies maintenance and maximises uptime. The innovative features that make it so easy to maintain also result in a longer service life for the vehicle and lower operating costs; these components include:

- A simple and effective fan cleaning system.
- Large service hatches for easy access to the hopper.
- Only 15 centrally combined greasing points.
- Time saving, easy to change brushes.
- Extremely robust CORTEN steel chassis, guaranteed for 5 years against corrosion.





R5 TECHNICAL SPECIFICATIONS

Suction System

- Suction Nozzle Dimensions (L x W) 112 x 630 mm Suction Nozzle Material Suction Tube Diameter Suction Tube Material
 - Corten Steel (Optional: Wear Resistant Coating) 225 mm Stainless Steel (Optional: Wear Resistant Coating)

Brush System

- Operation Available Brush Diameter **Brush Rotation Rate**
- Pulled Brush System Hydraulic with Joystick 750 mm (Optional: 900 mm) 0 - 210 rpm

Brakes & Electrical System

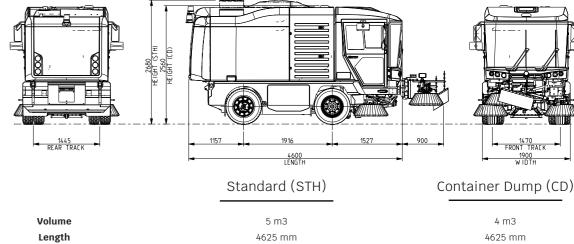
- Front Axle Brakes **Rear Axle Brakes** Front Suspension **Rear Suspension**
- Disc Brakes Drum Brakes Independent Hydropneumatic Rubber Cone Springs 2 x 12/72 V/Ah

(Whichever is reached first)

Maintenance

Hopper Material Stainless Steel (Interior) / ABS Plastic Cladding (Exterior) Number of Lubrication Points 15 2 Years or 2000 Engine Hours

١	Wellbeing	
e LPA (Inside Cabin)	74 dB	
e LWA (Outside Cabin)	110 dB (99 dB optional	



2700 mm

850 mm

2280 mm

1916 mm

2200 - 3300 mm (with Third Brush)

Up to 30% Gradient


11400 kg

6070 kg

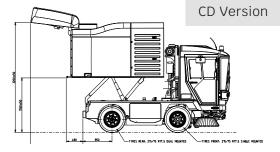
Height **Dumping Height** Width (inc. Mirrors) Wheelbase Brushing Width **Climbing Ability** Vehicle Weight Min. Total Kerb Weight Max. Load Capacity



Standard vs. Container Dump



2510 mm 860 - 1550 mm 2280 mm 1916 mm 2200 - 2400 mm (with Third Brush) Up to 30% Gradient 11400 kg 6280 kg 5120 kg





RAVO **R5**e

Reliable electric RAVO technology - the first and still the best

The R5e combines all of the benefits of the R5 with innovative electric technology, offering customers the performance they expect plus:



With powerful all-electric performance and exceptional manoeuvrability, the R5e is the ideal sweeping solution in a range of urban environments.

- **Optimized electric performance.** The R5e's Battery Management System optimises the level of kW/h consumption to offer full shift autonomy.
- **The preferred choice.** RAVO's Lithium Iron Phosphate battery has been specifically chosen to offer our customers safe sweeper maintenance and the longest lifecycle on the market.
- Warranty that's got you covered. Have the peace of mind that the warranty of your R5e battery is 3000 cycles or 5 years.



R5e

- BATTERY: Flash Lithium Iron Phosphate (LiFePO4)
- BATTERY CAPACITY: 100 kWh / 480 v
- SWEEP SPEED: 0 15 km/h
- HOPPER CAPACITY: 5 m³
- WATER TANK: 600 litres
- SWEEP WIDTH:
- > 2200 2400 mm (Standard)
- > Up to 3300 mm (with Third Brush)

CHARGING OPTIONS:

Type 2 (IEC 62196-2) offers a maximum rate of 22 kW/h. With this charging method, a full charge takes approx 4.5 hours.
A With a CCS Combo 2 (IEC 62196-3) connection, the battery is charged at 70 kW/h via an external charger that fully recharges the battery in approx. 2 hours.

100% performance, 0% emissions

The fully electric R5e doesn't rely on an internal combustion engine for driving or and sweeping meaning that customers achieve the performance they expect from their RAVO sweeper, without emitting CO² or Nitrogen Oxides into the environment.

Quiet

At an industry-low 93 dB outside the cabin, the R5e makes early-morning and late-night shifts viable. Inside the cabin, exceptional soundproofing technology means low noise levels for operators, with maximum levels of no more than 61 dB.

Regenerative braking system

The R5e generates its own energy. When the accelerator is released, the electric motor works like an alternator – the energy that is generated is used to recharge battery. The regenerative braking system allows optimal efficiency of the sweeper, maximizes its autonomy and reduces its operating cost.

Reduced downtime, more cost savings

The R5e doesn't have an engine to service and relies on less hydraulic parts and hoses than a diesel version, resulting in maintenance cost savings of up to 70%.





R5e TECHNICAL SPECIFICATIONS

Volume

Length

Height

Dumping Height

Width (inc. Mirrors)

Wheelbase

Brushing Width

Vehicle Weight

Min. Total Kerb Weight

Max. Load Capacity

Suction System

- Suction Nozzle Dimensions (L x W) 112 x 630 mm Suction Nozzle Material Suction Tube Diameter Suction Tube Material
 - Corten Steel (Optional: Wear Resistant Coating) 225mm Stainless Steel (Optional: Wear Resistant Coating)

Brush System

- Operation Available Brush Diameter **Brush Rotation Rate**
- Maintenance Free RAVO System Hydraulic with Joystick 900 mm (Optional: 700 mm) 0 - 210 rpm

t Axle Brakes Disc Brakes	
DISC BLAKES	
Axle Brakes Drum Brakes	6
Electrically F	₹e
Suspension Independent	t⊦

egenerative Hydropneumatic Rubber Cone Springs

Stainless Steel (Interior) / ABS

Plastic Cladding (Exterior)

5 Years or 3000 Cycles

2 Years or 2000 Cycles

Maintenance

15

Hopper Material Number of Lubrication Points Battery Warranty***

Noise LPA (Inside Cabin) Noise LWA (Outside Cabin)

Wellbeing 61 dB (Inside Cabin) 93 dB (Outside Cabin)

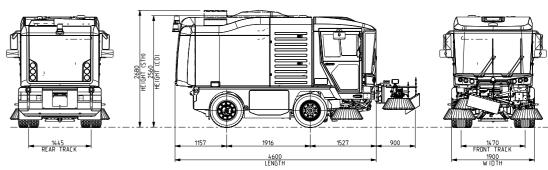
Electric Motor & Drive System

0 - 42 km/h

Battery Capacity	100 kW/h / 480 volt
Battery Type	Lithium Iron Phosphate (LiFePO4)
Max. Torque / Power	765 (Nm) / 150 kW (peak) - 70 kW
	(nominal)
Chargers (Included with Machine)	22 kW AC Internal
Powertrain	Electric Three-Phase Permanent
	Magnet Motor
Performance*	Completes a Full Shift

Standard vs. Container Dump

Transit Speed**



Standard

5 m³

4625 mm 2705 mm 850 mm 2280 mm 1916 mm 2200 - 2400 mm 11400 kg 6500 kg 4900 kg

Container Dump (CD) 4 m³ 4625 mm 2560 mm 860 - 1550 mm 2280 mm 1916 mm 2200 - 2400 mm 11400 kg 6710 kg

4690 kg

* Depending on user profile and use of opportunity charging.

** Depending on local legislation.

OPERATOR FIRST

Performance, visibility and safety for all applications

At RAVO, our focus is on the operators behind the wheel of our sweepers - that's why our machines offer a comfortable cabin, unwavering safety standards and intuitive operation.

The slightly tilted panoramic windscreen of the R5 and R5e provides excellent visibility for the operator to carry out their work safely - and with a low cabin entry height of just 85cm, the machine is easily accessible.

Each of the sweepers in our range delivers reliable performance and high levels of responsiveness that RAVO operators can count on every time they step in the cabin.





Next Generation Telematics.

All RAVO sweepers are equipped with an onboard telematics system that collects 50 signals from the CANbus system, as well as collecting location data and delivering updates on sweeper route information.

As part of the telematics system, the operator has access to data from your Propulse dashboard, or your own fleet management system, via an API connection.









OPTIONS

Tailor your RAVO to meet the demands of your sweeping tasks



CONTAINER DUMP

> A hopper variant that allows the collected debris to be deposited directly into a container. The dumping height is 1550m.

THIRD BRUSH

> Increase reach and remove weeds without the need to use chemicals with the Third Brush option - adding extra versatility to the already agile RAVO sweeper.

SHUTTER SUCTION TUBE

> The hydraulically operated shutter suction tube opens or closes automatically when the fan is switched on or off to avoid excess debris and water falling to the ground.

WANDERHOSE

> Ideal for sucking up leaves, emptying gulleys and collecting debris from bins.

HEAVY DUTY PACKAGE

> For sweeping heavy materials (sand, grit, etc.), the Heavy Duty Package offers a coated suction system to preserve and protect your sweeper from abrasion.

WATER RECYCLING

> Water is circulated from the hopper to the suction nozzle, and back, meaning that fresh water is only needed for the nozzles near the brushes. This efficiently preserves water and suppresses dust in the hopper.

SWASHER

> The Swasher options adds a front spray bar, high pressure water gun and/or a boom to the top of the hopper for in-depth cleaning.

HIGH PRESSURE WATER PUMP

> Quickly clean the inside of the hopper, the brushes, the suction system or any piece of street furniture with the spray lance.

RAVO ACADEMY 🗰

The RAVO Academy sets the industry standard in dealer and customer training. The RAVO Academy strives to deliver the highest level of training, knowledge and skills to every participant to help them get the most from their RAVO sweeper.

We provide a comprehensive range of training courses specifically designed around our products that contribute to maintaining safety standards, increasing the uptime of each sweeper, and helping customers achieve greater cost efficiency.

Class-leading service and Dealer Network

RAVO understands that keeping your machine on the road is one of our most important jobs. That's why we prioritise a Dealer Network that's as powerful as our machines. Find your local dealer for more information about the service options available to you: **ravo.fayat.com**

RAVO m

AFTER SALES SUPPORT

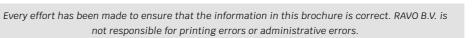
Genuine RAVO parts

The best way to ensure your machine remains working in top condition is by always using Genuine RAVO parts. With a high first time pick rate and dedicated parts facilities stationed around Europe, we'll have your parts to you as quickly as possible, wherever you are in the world.

myRAVO is a state-of-the-art online portal to help our dealers and customers keep every RAVO machine operating in peak condition. Features include:

• Access to the latest information on all RAVO machines.

- Technical documentation for all models.
- Access to warranty services.
- Marketing and sales support information.









The industry-standard for maxi-compact sweepers:

- Unrivaled compaction rate.
- Exceptional suction performance.
- Maintenance-friendly, highly durable brush system.
- Electric and diesel, trusted by customers worldwide.

Discover the full RAVO range: ravo.fayat.com



Dealer

CARING FOR A **CLEAN FUTURE**

Leonard